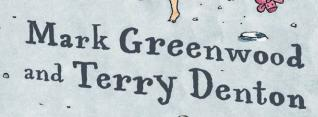
# ·MOONWALKERS

MOONWALKERS




Activity Pack



33329005397

## ACTIVITY PACK SUMMARY PAGE IN THIS PACK YOU'LL FIND:

- Find-a-word
- Moonwalkers Fizzy Bath Planets
- Astronauts' Alphabet
- Moon Art
- Colouring In
- Sticker Sheet





### FIND-A-WORD

S R K T R G R N Z B S R Y 0 N E W R C P K K T E R E Q A D A S S S Ε T E C S U R Α U G Α A T E N 0 M Y R G E R S H E R J P M T N E Н B K Н E E Y S U A T R 0 N A T P S K D 0 R E T A 0 0

Aldrin Armst

Armstrong

Asteroid

Astronaut

Astronomer

Eagle

Earth

Y

X

Galaxy

Gravity

Houston

Mare

Moon

Moonwalkers

NASA


R

E

Rocket

Spaceship

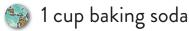
Telescope

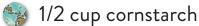


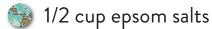
J

# MAKE YOUR OWN MOONWALKERS FIZZY BATH PLANETS!

#### **INGREDIENTS**







🐐 4 tablespoons cream of tartar

#### **METHOD**

- 1. In one bowl, mix together the dry ingredients.
- **2.** In another bowl, mix together the wet ingredients.
- **3.** Slowly mix together the wet and dry ingredients.
- **4.** Whisk together all ingredients until the mixture forms a crumbly texture. It should be fairly dry but just wet enough to hold its shape when moulded together.
- **5.** Fill your mould with mixture, patting down after each addition scoop or spoonful of mixture to make sure it's tightly packed

- 2 tablespoons coconut oil (melted) - you can replace with vegetable oil if desired
- 3-4 teaspoons water
- Food colouring
- A round mould (from any craft store)

throughout the mould. It has to be really tightly packed or it will fall apart when you remove it from the mould. (May need adult help with this step!)

- **6.** Gently squeeze the mould to remove the fizzy bath planet.
- 7. Allow to sit and dry overnight on a towel.
- 8. Enjoy your Moonwalkers fizzy bath planet in the bath! NOTE: You can also add in essential oils if you would like to add scent to your fizzy planet. If you choose so, add in with wet ingredients in step 2.

Mark Greenwood

# ASTRONAUTS' ALPHABET

Sometimes the reception out in space makes it hard for Astronauts to communicate back to Earth. To overcome this, Astronauts use a 'phonetic alphabet' to make it easier to spell things out to avoid any confusion. For example; if your name is Dot, and you are trying to communicate this back to Mission Control, you would say – 'Delta, Oscar, Tango.'

What is your name using the Astronauts Alphabet?

A - ALPHA

**B** - BRAVO

**C**-CHARLIE

**D** - DELTA

E - ECHO

F - FOXTROT

**G** - GOLF

**H** - HOTEL

I - INDIA

J - JULIET

K - KILO

L - LIMA

M - MIKE

N - NOVEMBER

O - OSCAR

P - PAPA

**Q** - QUEBEC

R - ROMEO

S - SIERRA

T - TANGO

**U** - UNIFORM


V - VICTOR

W - WHISKEY

X - X-RAY

Y - YANKEE

**Z** - ZULU





# MOONART

Draw what you can see when you look up at the moon.



Man in the Moon




Moon Rabbit



Just Plain Moon



Woman in the Moon



## **COLOURING IN**

Create your own story and fill out the speech bubbles with what you think each character is saying.

